

Semi-Recessing Mounting Box For TURBO-Dri™ For 2010 ADA Accessibility Standards Compliance—92 Bright Finish

Hand Dryers

MasterFormat Section 10 28 13



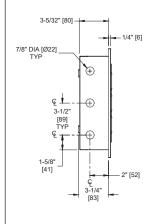
Scan for Information

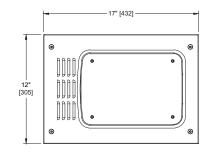


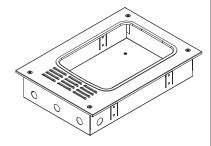


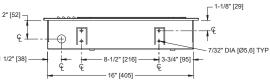
Sustainability/LEED

MR 4.1 (1) EQ 4.1 (1) MR 4.2 (1) EQ 4.2 (1) MR 6 (1) EQ 4.4 (1)









NOTE

ALL DIM'S INCH [MM]

ILLUSTRATION FOR REF ONLY AND NTS

FOR CLEANING INSTRUCTIONS SEE APPROPRIATE SECTIONS IN

PRODUCT CARE & MAINTENANCE BULLETIN (PCM) ON ASI WEBSITE

PRODUCT OVERVIEW

Reduces protrusion of (Model No 0197-1/2-92) TURBO-Dri™ to less than 4" [102], meeting 2010 ADA Accessibility Standards barrier-free requirements. Bright Stainless Steel.

KEY FEATURES & SPECIFICATIONS

- ADA Compliance KIT for TURBO-Dri™
- Type 304 Stainless Steel Bright Finish
- Kit for Semi-Recessing
- Fabricated of 20 gauge type 304 stainless steel.

American Specialties, Inc. | 441 Saw Mill River Road, Yonkers, NY 10701 | (914) 476-9000 | www.americanspecialties.com

Model:#0119-92 Revision: R1 Issued: 11/1/2021 Revised: 3/10/2023

CSI: 10 28 13 Toilet Accessories

Page: 1 of 2



OPERATION & MAINTENANCE

Unit remains integral to wall framing after installation. There are no moving or adjustable parts requiring owner access or service. Air intake louvers pattern in cover should be kept clean on regular maintenance schedule.

TECHNICAL INFORMATION / PRODUCT PROPERTIES

Property	Value
Dimensions	12" x 17" x 3-9/16" [305 x 432 x 91]
Construction	Type 304 Stainless Steel - Bright Finish
Mounting	Semi-Recessed
EL C. L	

Electrical

Motor	НР	RPM (x1000)	Fan Type	Airflow	Heating Element	Air Output Temperature	Timing	Drying Time
N/A	N/A	N/A	N/A	N/A	N/A	N/A	N/A	N/A

Installation

Install mounting box in wall recess using #10 fasteners appropriate for the wall conditions (supplied by installer) through concealed mounting holes provided. Electrical service is made by qualified electrician through knockouts provided with use of appropriate connector (supplied by installer) to meet codes having jurisdiction and left rough with a 14" [356] pull. For compliance with 2010 ADA Accessibility Standards bottom of Rough Wall Opening (RWO) should be located 44" [1118] maximum Above Finished Floor (AFF) or 36" [1118] maximum AFF for CalDAG compliance. Note that top of RWO is 5/16" [8] below top of unit. Dryer unit chassis (not supplied with this unit) is installed after recessing box installation is complete. Stub cable is brought from KO location to bottom dryer chassis location (see 0197 mounting template, provided with dryer), secured to strain relief and terminated to terminal block by qualified electrician. Dryer cover is installed using security screws (provided with dryer) after electrical hookup. Cover with vibration isolation gasket is mounted to box with four (4) security screws (supplied) for service accessibility to complete installation.

RWO required is 10-3/4" [273] W x 16-3/8" [416] H x 3-3/4" [95] D Min

OPTIONS

WARRANTY

One (1) Year from date of Invoice

American Specialties, Inc. | 441 Saw Mill River Road, Yonkers, NY 10701 | (914) 476-9000 | www.americanspecialties.com

Model:#0119-92 Revision: R1 Issued: 11/1/2021 Revised: 3/10/2023